

You are our guest

We are a team of professionals passionate about what we do and in the last 4 years we have gathered our technical knowledge, practices in different areas and specific skills to create this solution



What is it?

Beblue is an extremely well built automated tool

It trades StableCoins in real time and is designed for investors who treat their assets with respect









Advantages and Differentials

- 1. User Custody
- 2. Direction Indicators
- 3. Average Price Operation
- 4. Exclusive Tools
- 5. Smart Mirroring
- 6. Certified Exchanges
- 7. Compound Interest

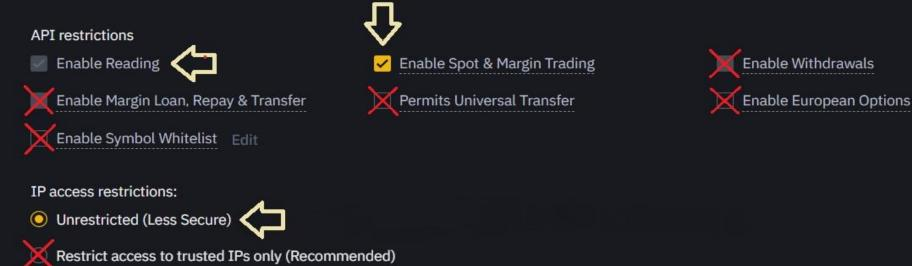
beblue

ww.beblue.app



1. User Custody

The permission of the API that we use in connection with the Exchanges does not allow the transfer of user assets to other accounts, generating transparency and security






2. Direction Indicators

There are several customized tools that work together and with the purpose of identifying the ideal moments for the robot to make new entries in the market with the greatest possible assertiveness

www.beblue.app



3. Average Price

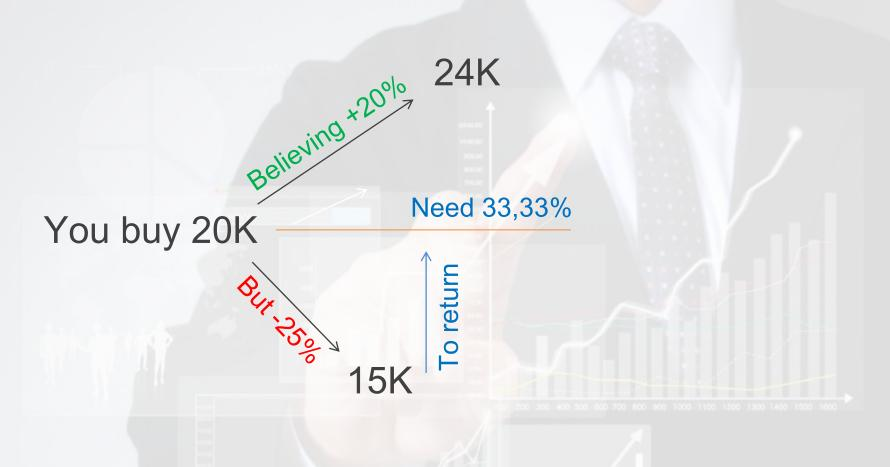
It is a structured operation that adds more lots to an already consolidated position and tends to be very positive

Our robot makes new purchases every time the market drops and reacts, or even at each new Bullish Indicator entry signal








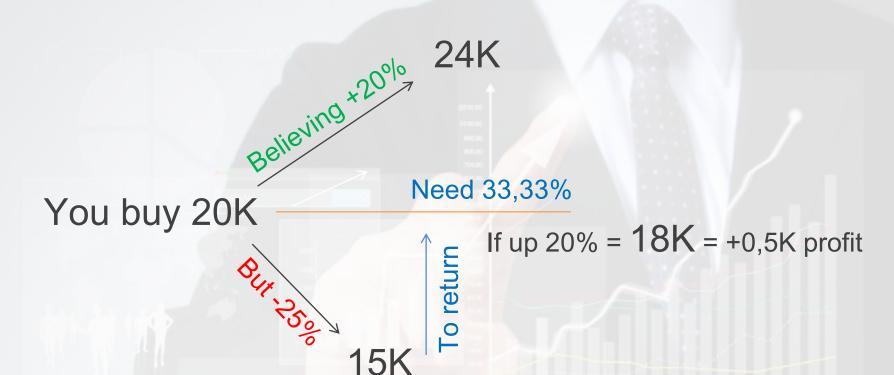


EXAMPLE 1
Buy + 15K
Make a new Average Price

17.5K



EXAMPLE 1 Buy + 15K Make a new Average Price 17.5K



EXAMPLE 1

Buy + 15K Make a new Average Price 17.5K

EXAMPLE 2

Buy + 30K Make a new Average Price 16.6K



You buy 20K

Need 33,33%

To return

If up 20% = 18K = +0.5K profit

If up 14.5% = 17.1K = +0.5K profit

EXAMPLE 1

Buy + 15K Make a new Average Price 17.5K

EXAMPLE 2

Buy + 30K
Make a new Average Price
16.6K



The tool makes a new purchase at every entry signal



Average Price Against in Cycles

4. Exclusive Tools



Exclusive Tools - 1



It is not interesting to buy assets when their prices are close to the resistance line

Therefore, we have developed a tool that allows our users to prevent the robot from making purchases in this higher risk area

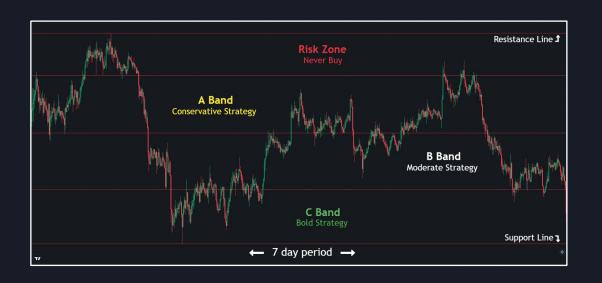
PROTECTION IN THE RISK AREA



Do not buy at the highest odds of the week



Exclusive Tools - 2



All markets face better or worse moments and, thinking about it, we have developed a solution with which our users can take advantage of each market moment with a different profile strategy

OPERATION ON ADAPTIVE BANDS





Exclusive Tools - 3




This function absorbs all the potential for appreciation in times of highs and the robot only sells the asset when the market starts to fall, all configurable by the user. But Scalping can also be performed by disabling this tool

FLOATING PROFIT



The Asset is sold when the market starts to fall





5. Smart Mirroring



With the Adaptive Bands, we can explore the Up and Down markets of the Cryptocurrencies with the highest trading volume in the world, making entries only in the C Band of each asset




6. Certified Exchanges

7. Compound Interest

Due to the large number of positive operations, it is possible to activate a function so that each new purchase is incremented with the profit obtained in the previous operation, as a result, the user has the option of Profit over Profit







How to participate?

Network Distribution of 10% of the Profits achieved






GAINS IN 5 LEVELS OF INDICATION

| 1st Level (S | Sponsor) — | | → 5% |
|--------------|------------|-------------|------|
| 2nd Level | | | 2% |
| 3rd Level | | | 1.5% |
| 4th Level | | | 1% |
| 5th Level | | → | 0.5% |

^{*}Requirement: each Active Direct user opens a Level



Individual Activation

Annual Software Use License

100 USDT

GAINS FROM SUBSCRIPTIONS MADE IN THE MONTH

| THE RESERVE OF THE PARTY OF THE | Jp to 5 | Up to 10 | 11 or + |
|--|---------|----------|---------|
| Platform | 50% | 40% | 30% |
| 1st Level (Sponsor) | 30% | 40% | 50% |
| 2nd Level | 10% | 10% | 10% |
| 3rd Level | 6% | 6% | 6% |
| 4th Level | 4% | 4% | 4% |







NEW OPERATIONS

- Average Price in Favor of the Trend
- Combined Operations
- Addition of Extra Lots for Average Price

NEW TOOLS

- Backtesting available before Operations
- Graph with visible Adaptive Bands
- Adjustable purchase to reserve Assets

We believe in your dreams

Now you have the tool you needed to make them true





is bedue

Yes, that's right, it's that simple!